



Every detail, perfect



High quality hinges

Aluminium hinges with secured hinge bolts make it extremely difficult to lever open the door and are easily adjusted. Two or three hinges are fitted to each leaf dependent on size.

Double weather strips and mitred corners

In addition to the circumferential weather strip around the door leaf, the door frame has a three-sided weather strip for excellent draught reduction. Profiles are mitre jointed for a neat finish.



Standard threshold

The aluminium profile supplied as standard, provides a simple low profile threshold.



Door stays

These top grade, spring dampened stays hold the door securely in the open position. A simple de-latch motion releases the held door leaf. Any leaf below 780mm wide (including asymmetric side hinged doors) will not have a stay.



Note - not designed for high wind applications.

Lipped threshold

For improved weather protection, a stepped aluminium threshold with a bulb weather strip is available as an optional extra. The door leaves close against the raised weather strip creating an



improved barrier to dust and debris. The threshold includes a thermal break reducing heat transfer.



Flush bolt security

The inactive leaf is secured with flush bolts to the top and bottom of the leaf. The picture also shows the rot proof floor weather strip and the inner rebate.

Stainless steel handles and security locking

High grade stainless steel handles and lock covers are tough and attractive, whilst the latch and dead bolt combination provides

dependable security. The inactive leaf incorporates a stainless steel strike plate and steel lock keep box for added attack resistance. If you have a specific hardware requirement, talk to us as alternative designs can often be accommodated.



Guarantee: All doors have a 2 year guarantee against mechanical defects and a 10 year guarantee against perforation of the door panel. Terms and conditions apply, visit

www.teckentrup.co.uk for details

Triple point locking option

The active leaf is available with three point locking for greatly enhanced security. The locks provide enhanced strength to combat attempts to force them apart.

> **2/10** 2/10 Year Guarantee

Finished in style

Doors are supplied as standard in traffic white embossed wood grain on the outside (similar to RAL 9016) and grey white embossed stucco on the inside (RAL 9002).

Each profile is available in a selection of finishes as shown



Trend or RAL?

Trend colours are selected shades that have generally come to be considered as the most popular colours for garage doors. If the colour you require is not



RAL Colours

available as a Trend colour, we are able to coat our standard panels to a RAL colour.

Trend Colours

Flame Red	Fir Green	Moss Green	Sepia Brown
RAL 3000	RAL 6009	RAL 6005	RAL 8014
Window Grey	Anthracite Grey	White Aluminium	
RAL 7040	RAL 7016	RAL 9006	
Quartz Grey	Light Grey	Grey Aluminium	Jet Black
RAL 7039	RAL 7035	RAL 9007	RAL9005
Steel Blue RAL 5011	Umbra Grey RAL 7022	TT 703 A special satin metallic effect - grey with micaceous iron ore particles.	Anthracite Textured RAL 7016
Ice Crystal Grey Aluminium	Please Note: Where doors are exposed to direct sunlight dark colours should be avoided. Colours will be similar		

dark colours should be avoided. Colours will be simila to the RAL references stated.



Superior Quality

Teckentrup side hinged garage doors and personnel doors are quite simply the very best. The solid panels, engineered hollow section aluminium frames and high grade fittings result in a door that closes with a reassuringly deep "clunk".

Security is excellent and the range of styles, finishes and windows allows personalisation to suit your tastes. 1/2 and 1/2 opening and asymmetric configurations further increase versatility.

Solid 40mm thick panels

Doors are built with 40mm thick interlocking panels and an aluminium hollow section frame that provides excellent strength, rigidity



and resistance to corrosion.

The mitred door leaf frame and door frame are finished in a matching smooth finish for white, Trend and RAL coloured doors and a complimentary



flat colour for Golden Oak (RAL8003), Rosewood (RAL8016) and Night Oak (RAL8014) wood design finishes. (The door frame colour shade and surface lustre will show a variance from the panel finish as the base material and coating methods are different.)







Centre Ribbed Horizontal - Woodgrain White



Centre Ribbed Vertical - Woodgrain White



Standard Ribbbed Horizontal - Woodgrain White



Solid Horizontal - Woodgrain White



Solid Vertical - Woodgrain White



YOU IMAGINE IT WE MAKE IT! PANELS, WINDOWS AND FINISHES COMBINE TO CREATE ALMOST UNLIMITED CHOICE



Neat inside too

The inside of the door is very presentable. There are no unsightly bracings just a wipe clean surface finished in a practical grey white stucco texture (RAL 9002).





Georgian Vertical - Woodgrain White

Make the most of light

Make the most of light

Scratch-resistant, 20mm double glazed, easyclean windows in attractive designs allow natural light into your garage.

Each style is available with clear, frosted or satin glazing. The window units are fitted with a polyurethane frame that is coloured to match or compliment the panel colour of the door.











Rhombus Mullion

Multiple Mullion

Rectangle type 1



Rectangle type 2**

Square Type 1

Stainless

aluminium



Square Type 1 Square Type 2



Square Type 2 Stainless Also available in Also available in aluminium





Round Stainless



Solid Horizontal -Smooth TT 703 with Round Stainless Steel Window

Windows			
	Style	Overall Size (mm)	Colour/Finish
	Rectangle 1	610 X 270	White
ШØ	Rectangle 1	610 X 270	Trend/Ral/Wood design*
	Rectangle 2	680 X 210	White
	Rectangle 2	680 X 210	Trend/Ral/Wood design*
	Square 1 & 2	270 x 270	White
	Square 1 & 2	270 x 270	Trend/Ral/Wood design*
	Square	230 x 230	Stainless Steel
	Square	310 x 310	Stainless Steel
	Square	280 x 280	Aluminium
0	Round	Ø 385	White
	Round	Ø 385	Trend/Ral/Wood design*
	Round	Ø 242	Stainless Steel
	Round	Ø 330	Stainless Steel

* Painted Wood Design windows are finished in a complementary flat colour for Golden Oak (RAL8003), Rosewood (RAL8016) and Night Oak (RAL8014).

Installation dimensions side hinged doors

Performance features EN 13241-1 for Declaration of Performance see http://www.teckentrupdepot.co.uk/downloads/pdf/Side%20Hinged-DOP.pdf

Heat Insulation (DIN EN ISO 12428)	NPD
Air permeability (DIN EN 12426)	NPD
Resistance to wind load (DIN EN 12424)	Class 2
Resistance to water penetration (DIN EN 12425)	NPD
Fire behaviour (DIN EN 4102)	NPD

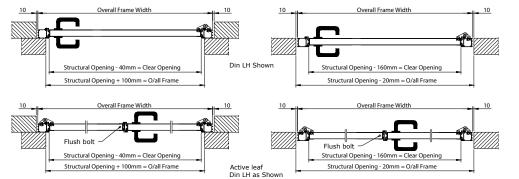
Teckentrup side hinged doors are manufactured to high standards and it is always our intention to market our products in an honest fashion. The above table is shown to illustrate that we make no performance claims that can be measured against the identified standards. Whilst our door panels have a rigid foam core, the hollow section frame and the attachment of hardware act as a thermal bridge between the inner and outer surface and, as such, we make no claims for insulating properties.

The section height and the height of the handle 'x' depend on the actual door height and construction of the door.

Note: The data is provided as a guide only as variances will occur with panel design.

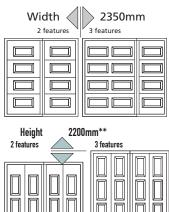
Installation behind the soffit, only inward opening

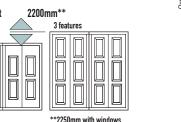
Installation within the soffit, inward or outward opening



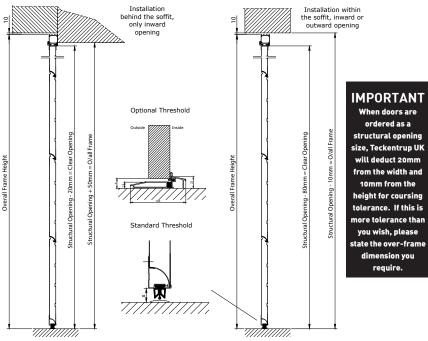
Georgian Doors

Horizontal doors have 2 columns of features as standard arranged 1/2 - 1/2, changing to an asymmetric three columns at the width shown right. 1/2 - 1/2 vertical doors have 2 rows of features as standard changing to three at the height shown right.





Minimum width Georgian single leaf 850mm, double leaf 1350mm



Colour The door frame colour shade and surface lustre will show a variance from the panel finish as the base material and coating methods are different. Where differing materials and process are adopted, such as side hinged GSW 40L garage doors, there may be some colour matching variations. Differing light conditions may further reduce or highlight this effect. The colours RAL9006 and 9007 pose particular problems when colour matching, more information is available via the sales office. Please Note: Where doors are exposed to direct sunlight dark colours should be avoided. Colours will be similar to the RAL references stated and colours shown in this brochure and are approximations only and limited by the printing process.



The Complete Solution

Alternative or complimentary

Side Hinged and Sectional Garage Doors

Side hinged doors are an alternative to sectional doors but can also compliment them with matching side access. Getting your lawn mower out of the garage? A side hinged door is perfect and, for ride on mowers, a pair of doors allows drive in access.

For full details of the Teckentrup sectional garage door range, call 01925 924050 for a copy of our brochure or visit www.teckentrup.co.uk.





Outstanding products, British company

Teckentrup UK

Teckentrup is based in Warrington and manufactures side hinged garage doors, personnel doors, sectional garage doors and steel hinged doorsets. It is part of a global network of companies that manufacture and distribute products from Teckentrup GmbH, based in Germany. Teckentrup UK is a British company, that takes German engineering excellence and adds British know-how to produce a unique range of high quality products!



Teckentrup UK Limited, Units 2-4 Opus 9 Industrial Estate, Woburn Road, Winwick Quay Warrington WA2 8UE

www. teckentrup.co.uk t: 01925 924 050 f: 08701 314 843 e: sales@teckentrup.co.uk

Membe



May 2018. As ours is a policy of progressive design, we reserve the right to alter specification without prior notice. Errors and omissions excepted.

